Glowform

spec sheet

Main Features

- O Even light appearance to every shape with laser cut technology
- O Low depth profile at only 35mm
- O 5mm fixing plate to any finish
- O LEDs in range of whites or colours to match branding
- O IP44 or IP65 ratings
- O 12Vdc SELV voltage
- O Simple hidden fixing
- O 3 hr emergency available
- O 50 000+ lifetime expectancy



SAM

Glowform

Product Details Glowform



Specification

Dimensions	35mm depth - any size up to 2.0m x 3.0m			
Colour	2.7K/3.0K/4.0K/5.0K - plus any colour to match branding			
Input Voltage	12 Vdc			
Power Consump- tion	c. 180 W/sq metre			
Luniare Efficiency	Av. 85 lm/W			
IP Rating	IP44 or IP65			
Finish	White/Black/Silver Anodised or RAL to suit			

Order code

GLOWFORM-DIMENSION-COLOUR-IP-FINISH e.g. GLOWFORM-XXmm-2.27K-IP65-WHITE

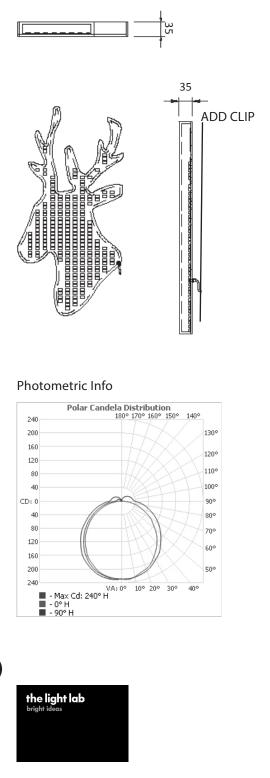
DIMENSIONS	-	COLOUR	- IP -	FINISH
XXmm		2.7K	IP44	WHITE
		3.0K	IP65	BLACK
		4.0K		SILVER
		5.0K		RAL
		RAL		

Drivers

non-dimmable power supplies:

1-10V /DALI/DMX dimmable power supplies to be ordered seperately

Please call our sales team who will make sure specification suits application




Example Fitting

i


The Light Lab 22 Holywell Row London EC2A 4JB United Kingdom +44 (0) 207 278 2678 @thelightlabItd www.thelightlab.com

Project Images





SUSHISAMBA



Bespoke office feature





Bespoke brand signage