

Key features

Tailored: Fully tailorable size providing even surface illumination with minimal depth.

LED: Wide range of light outputs, colour temperatures and colours.

Control: Switched, 0-10/1-10v, DALI, DMX and SPI dimming protocols.

Material: Rigid diffusion material chosen to suit application.

Aesthetic: Even illumination and discreet fixing details with trimless options available.

Longevity: 50,000+ LED lifetime expectancy.

Sustainability: Maintainable LED modules.


Application: Interior and exterior wall, ceiling and floor options.



Glowpanel Glowpanel Trimless Glowpanel LT Glowpanel Trimless LT Glowtile

the light lab

Product Details Glowpanel



Specification

Output	SO	НО
Power Consumption	average 56W/m²	average 72W/m²
Voltage	24VDC	24VDC
IP Rating	IP40 or IP65	IP40 or IP65
LED Colour ¹	2.0K/3.0K/4.0K/5.0K, RGBW or WWCW (White Mix 2.7K - 6.5K)	
Dimensions: Width Length Depth ²	1500mm (max) 3000mm (max) 20mm	
Mount Type ³	Surface (SM), Recessed Wall (RE), Wall (WA) or Ceiling (CE)	
Finish	Brushed S/Steel or RAL Finish	
Control	0-10V/1-10V/DMX/DALI/SPI	

Notes

- 1 Other colours available on request.
- 2 Depth excludes grommet, glands & cables.
- 3 Special mechanical consideration is required for ceiling applications.

Order code

 ${\bf Glowpanel - Output-IP\ Rating-LED\ Colour-Mount\ Type-Frame\ Finish-Length\ x\ Width(mm)-Dimming}$

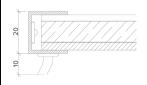
Example code: Glowpanel-SO-IP40-3.0K-SM-BR-1200x300-DALI

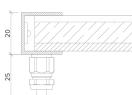
Description: Glowpanel, standard output, IP40, 24VDC constant voltage LED with 3000K colour temperature. Surface mounted with brushed stainless steel frame. Overall dimensions = 1200x300mm mm. DALI dimmable.



X Section IP40


IP65



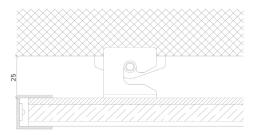


Mount Type

Wall (WA)



Ceiling (CE)





Product Details Glowpanel Trimless



Specification

Output	SO	НО
Power Consumption	average 56W/m²	210W/m ²
Voltage	24VDC	24VDC
IP Rating	IP40 or IP65	IP40 or IP65
LED Colour ¹	2.0K/3.0K/4.0K/5.0K, RGBW or WWCW (White Mix 2.7K - 6.5K)	
Dimensions: Width Length Depth ²	1500mm (max) 3000mm (max) 35mm (SO) or 50mm (HO)	
Mount Type ³	Surface (SM), Recessed Wall (RE), Wall (WA) or Ceiling (CE)	
Finish	White (WH) or Custom RAL (RAL)	
Control	0-10V/1-10V/DMX/DALI/SPI	

Notes

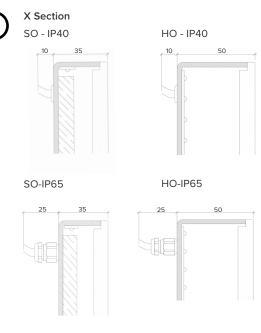
- 1 Other colours available on request.
- 2 Depth excludes grommet, glands & cables.
- 3 Special mechanical consideration is required for ceiling applications.

Order code

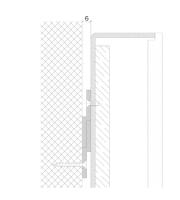
Glowpanel Trimless- Output-IP Rating-LED Colour-Mount Type-Frame Finish-Length x Width(mm)- Dimming

Example code: Glowpanel Trimless-SO-IP40-3.0K-SM-BR-1200x300-DALI

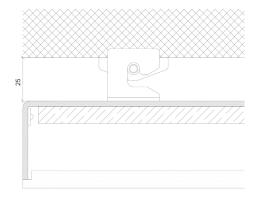
Description: Glowpanel Trimless, standard output, IP40, 24VDC constant voltage LED with 3000K colour temperature. Surface mounted with powder coated chasis. Overall dimensions = 1200x300mm mm. DALI dimmable.







Ceiling Fixing





Product Details Glowpanel LT



Specification

Output	SO	НО
Power Consumption	168W/m ²	224W/m ²
Voltage	24VDC	24VDC
IP Rating	IP40	IP40
LED Colour ¹	2.7K/3.0K/4.0K/5.0K, RGBW or WWCW (White Mix 2.7K - 6.5K)	
Dimensions: Width Length Depth ²	1200mm (max) 3000mm (max) 85mm	
Mount Type ³	Ceiling (CE)	
Finish	Black (BK) or Custom RAL (RAL)	
Control	0-10V/1-10V/DMX/DALI/SPI	

Notes

- 1 Other colours available on request.
- 2 Depth excludes grommet, glands & cables.
- 3 Special mechanical consideration is required for ceiling applications.

Order code

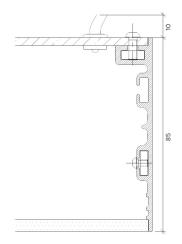
Glowpanel LT- Output-IP Rating-LED Colour-Mount Type-Frame Finish-Length x Width(mm)- Dimming

Example code: Glowpanel LT-SO-IP40-3.0K-CE-BR-1200x300-DALI

Description: Glowpanel LT, standard output, IP40, 24VDC constant voltage LED with 3000K colour temperature. Ceiling mounted with powder coated frame. Overall dimensions = 1200x300mm mm. DALI dimmable.

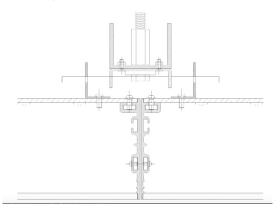


X Section IP40




Mount Type

Ceiling (CE)



Photometric Data

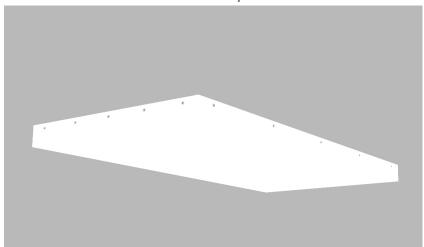


Photometric data available late Summer 2021.





Product Details Glowpanel Trimless LT





Output	SO	НО
Power Consumption	168W/m ²	224W/m ²
Voltage	24VDC	24VDC
IP Rating	IP40	IP40
LED Colour ¹	2.7K/3.0K/4.0K/5.0K, RGBW or WWCW (White Mix 2.7K - 6.5K)	
Dimensions: Width Length Depth ²	1200mm (max) 3000mm (max) 60mm	
Mount Type ³	Surface (SM), Recessed Wall (RE), Wall (WA) or Ceiling (CE)	
Finish	5 sided acrylic diffuser	
Control	0-10V/1-10V/DMX/DALI/SPI	

Notes

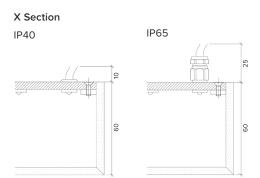
- 1 Other colours available on request.
- 2 Depth excludes grommet, glands & cables.
- 3 Special mechanical consideration is required for ceiling applications.

Order code

Glowpanel Trimless LT- Output-IP Rating-LED Colour-Mount Type-Frame Finish-Length x Width(mm)- Dimming

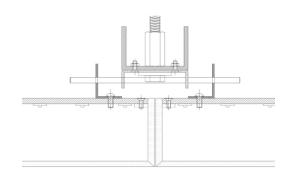
Example code: Glowpanel Trimless LT-SO-IP40-3.0K-SM-BR-1200x300-DALI

Description: Glowpanel Trimless LT, standard output, IP40, 24VDC constant voltage LED with 3000K colour temperature. Surface mounted with 5 sided acrylic diffuser. Overall dimensions = 1200x300mm mm. DALI dimmable.




Mount Type

Ceiling (CE)



Photometric Data



Photometric data available late Summer 2021.





Product Details Glowtile



Specification

Output	SO	НО
Power Consumption	average 56W/m²	210W/m ²
Voltage	24VDC	24VDC
IP Rating	IP67	IP67
LED Colour ¹	2.7K/3.0K/4.0K/5.0K, RGBW or WWCW (White Mix 2.7K - 6.5K)	
Dimensions: Width Length Depth	1000mm (max) 1500mm (max) 76.2mm	
Mount Type	Inground (IN)	
Finish	White (WH) or Custom RAL (RAL)	
Control	0-10V/1-10V/DMX/DALI/SPI	

Notes

1 Other colours available on request.

Order code

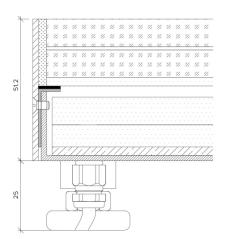
Glowtile- Output-IP Rating-LED Colour-Mount Type-Frame Finish-Length x Width(mm)-Dimming

Example code: Glowtile-SO-IP67-3.0K-IN-WH-1200x300-DALI

Description: Glowtile, standard output, IP67, 24VDC constant voltage LED with 3000K colour temperature. Inground with white powdercoat frame. Overall dimensions = 1200x300mm mm. DALI dimmable.



X Section









Project Images



Sadler's Wells







Waterloo Station



12 Arthur St



Ropemaker Place

